GIIGNL Annual Report 2016 Edition

Vincent Demoury – General Delegate, GIIGNL



Owned and presented by







Host IGU Member



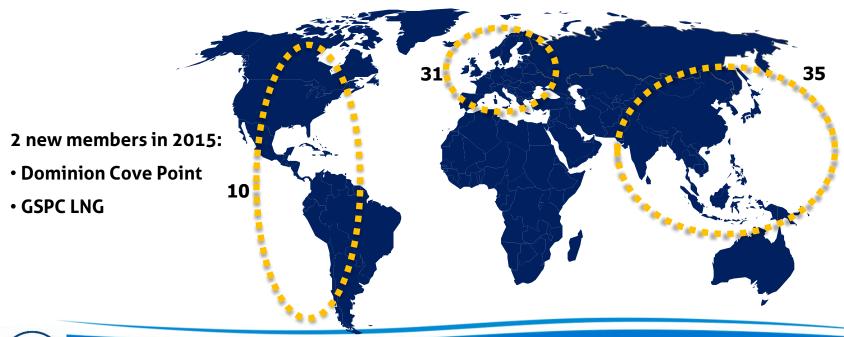
Supporting Association





GIIGNL Members as of 2016

76 Members located in 25 countries








Key Figures 2015

245.2 million tons imported or a 2.5% increase vs. 2014

68.4 million tons traded on a spot or short-term basis or 28% of total trade

72% of global LNG demand in Asia

- Record year for global LNG imports
- Fastest growth in 4 years
- Stable share of spot and short-term trade







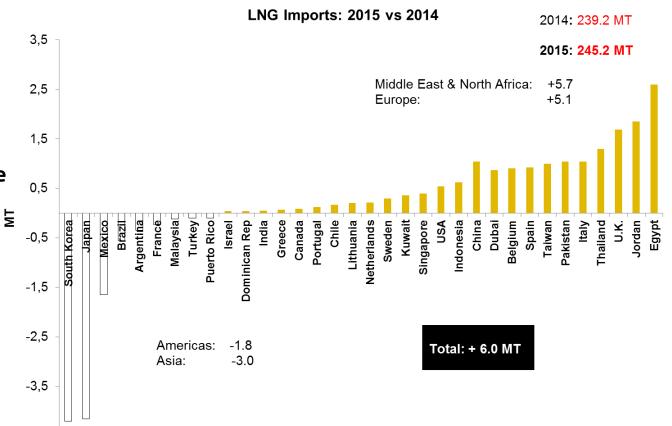
LNG Imports in 2015 (in MT)

 Japan and South Korea losing market share

Europe back on the stage

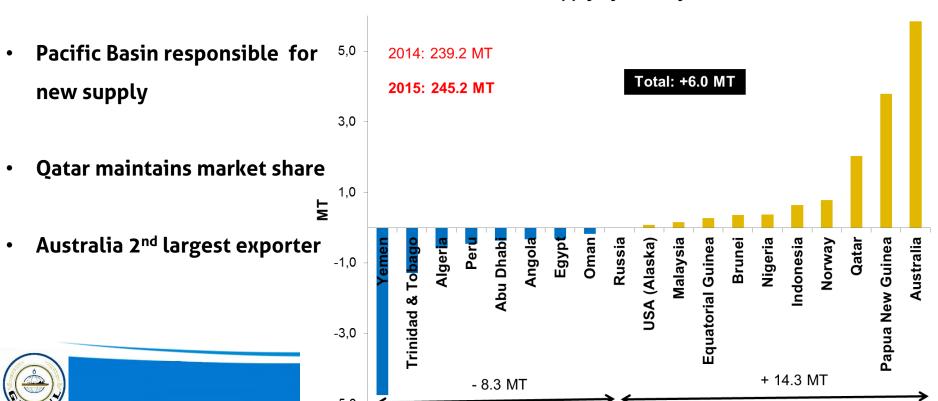
 Latin American demand difficult to predict

-4.5



LNG Supply in 2015 (in MT)

LNG Supply by country: 2015 vs 2014

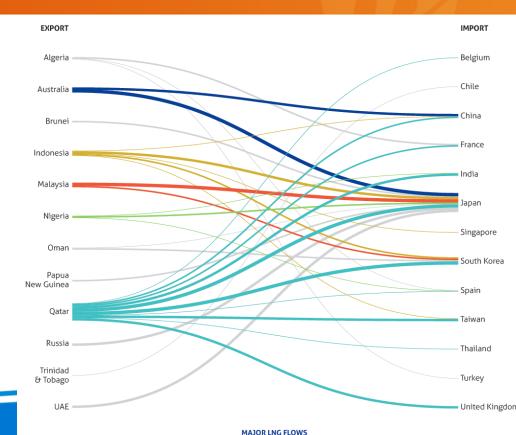


LNG Flows: towards de-globalization?

Intra-Pacific flows prevail

Middle-East to Pacific flows decline

 Qatar remains most diversified supplier

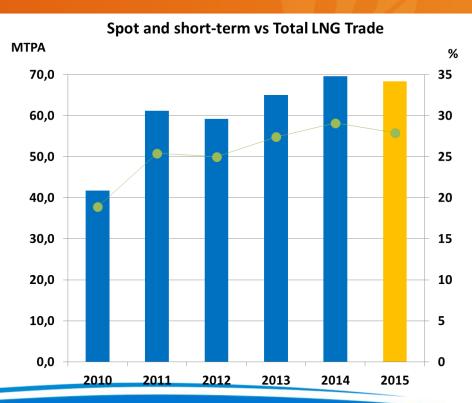




Spot and Short-Term vs Total LNG Trade

- Stable share of spot & short-term (28-29%)
- Decrease in M.E supply volumes offset by Pacific

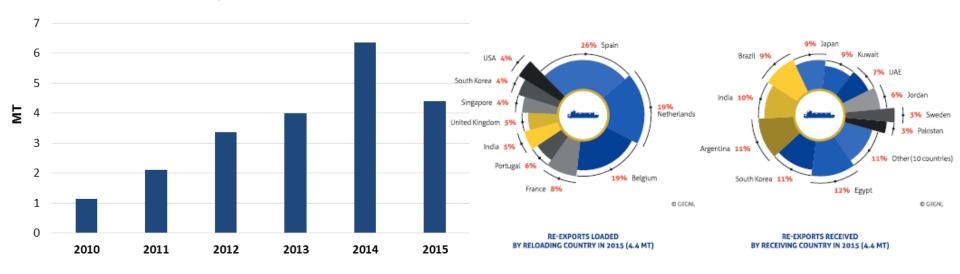
- Middle-East rising as importer of spot and short-term LNG
- Asian imports down from 74% to 68% of total spot and short-term imports





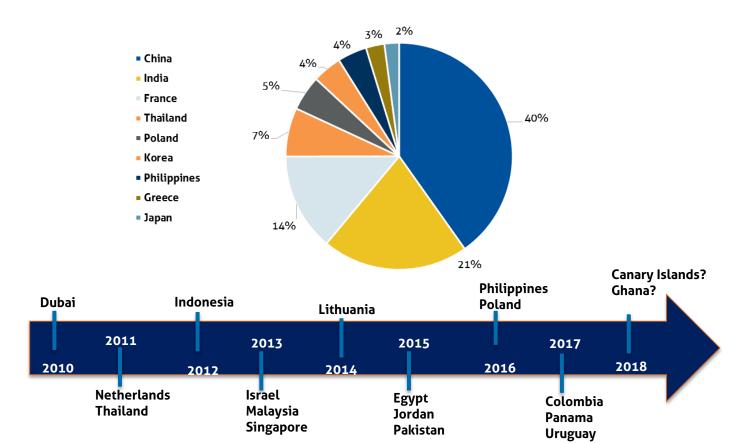
Re-exports: an epiphenomenon?

Re-exported volumes





Regasification Outlook Regasification capacity under construction





Technical & Commercial Study Groups

COMMERCIAL STUDIES

- Annual Report
- LNG Voyage Charter Party « LNGVOY »
- Commercial aspects related to the Retail LNG handbook
- Key criteria for the emergence of an LNG trading hub

TECHNICAL STUDIES

- Incident Identification
- Retail LNG Handbook
- Roll-Over Report update
- Import facilities / Power plant integration
- Recommendations to operate receiving terminal in low send-out periods
- CTHB: 4th edition

Dedicated Poster Session Thursday 14 (15:00 to 17:30) in BelleVue Ballroom 1



